



Features

- Modular Cabinet build arrays with lighting and cabinets to suit
- Quiet close Safeseal® Gasket
- Mirrored interior with 3 adjustable glass shelves
- Includes magnetic tool holder, razor/phone holder and 3 tier tray
- Includes installation hardware for recess mounting
- Can be recessed, semi-recessed (kit required) or surface mounted (kit required)

Construction

- Satin anodized aluminum body and door frame
- 3 mirror design rear of cabinet and both sides of door
- Blum 170° self-closing hinges
- Safeseal® Gasket with sealed corners on cabinet body
- Adjustable shelving at 2" (5.1 cm) increments
- Clip-on accessories & magnet area provided with cabinet
- USB charging port
- Electric Option Cabinet:

Standard knock out for $\frac{1}{2}$ " (1.3 cm) cable connector Wired internally - Front access serviceability

Sensor controlled LED Lit Shelf

Codes/Standards Applicable

 Electric Option Models are ETL certified to: UL 962

CSA Standard C22.2 No. 68

Dimensions

Height: 30" (76.2 cm) Width: 23-1/4" (59.1 cm)

Depth: 8-5/8" (21.9 cm) Surface, 7/8" (2.3 cm) Project from wall when recessed, and 5" (12.7 cm) Project from wall when Semi-Recessed

Options

- Left or Right hand hinged
- Plain or Beveled front mirror
- Flat or Arched top mirror
- Decorative or Digital Wood Glass
- E2 Electric includes USB, 120VAC outlet and Lighted Interior
- E4 Electric includes USB, 120VAC outlet and Lighted Interior, Door Defogger and Nightlight
- Other widths / heights / depths available

Installation Options

Recessed Mount - Rough Opening - 29-1/4" H x 22-1/2" W x 8" D ($74.3 \text{ cm H} \times 57.2 \text{ cm W} \times 20.3 \text{ cm D}$)

Semi-Recessed Mount - Rough Opening - 29-1/4" $\rm H \times 22-1/2$ " $\rm W \times 4$ " D (74.3 cm $\rm H \times 57.2$ cm $\rm W \times 10.2$ cm D) Reference Surface Mount Kit when ordering MSMK30D8SRP – Plain Mirror Kit

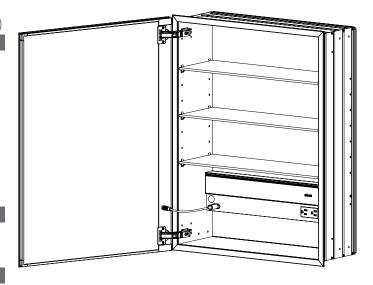
MSMK30D8SR## - Decorative Kit

Surface Mount - Reference Surface Mount Kit when ordering

MSMK30D8P – Plain Mirror Kit MSMK30D8## – Decorative Kit

Gangs to M Series Cabinet - Reference M Ganging Kit when ordering - MGKIT

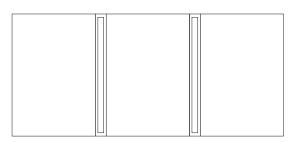
Gangs to M Series Lighting - Reference Ganging kit for the particular light option when ordering



(E4 Option Shown)



Ganging Cabinet-to-Cabinet Arrangement



Ganging Cabinet-to-Lights Arrangement

Model Number Key							
M Series	Cabinet	Width	Height	Depth	Door Style	Hinge Side	Options
M	C	24"	30"	D8	FP = Flat, Plain FB = Flat, Beveled AP = Arched, Plain AB = Arched, Beveled	L = Left R = Right	Blank = Non Electric E2 = Electric and Interior Light E4 = Electric, Interior Light, Defogger and Night Light
					## = Decorative Glass Option		

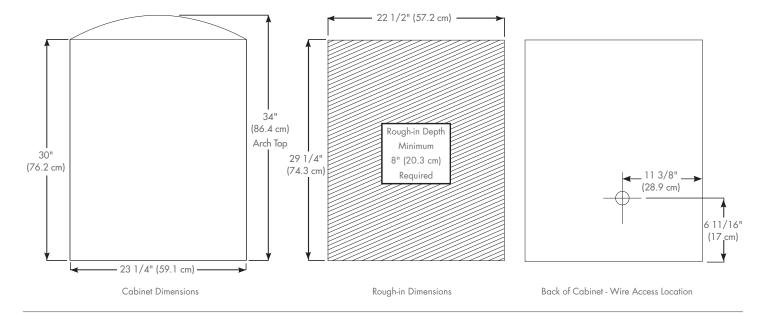
Page 1 of 2 229-1023_rA_081915

www.robern.com

USA/Cananda: 1.800.877.2376

Electrical System Wall 2 x 8 required Wall 2 x 4 required For electric Option Cabinets E2 or E4 on all 4 sides on all 4 sides • 120 VAC 60HZ 20A Field wire location as shown in drawing 1/2" conduit (Ø 7/8" actual) electrical knockout location shown below • Low voltage LED light shelf • USB charging port Opening $29 \, 1/4$ " H × $22 \, 1/2$ " W × 8" D **3** (74.3 cm × 57.2 cm × 20.3 cm) -Rough Opening 29 1/4" H × 22 1/2" W×4" D↓ (74.3 cm × 57.2 cm × 10.2 cm) Low voltage LED door bottom nightlight with timer (E4) Door defogger (E4) **Optional Accessories** Safety Lock Box - SLB • Glass Bins • Pull-out Magnifying Mirror – POMM Swing out Magnifying Mirror - SOMM Lit Magnifying Mirror with or w/o dock • Handle Kits • Push-to-open Kit 6 11/16" (17 cm)8" **←**(20.3 cm)→ 8 5/8" → (21.9 cm) **4**5"→ **←**7/8" (2.3 cm) (12.7 cm)

Recessed Mount



Semi-Recessed Mount

(Optional Side Kit Shown)

Surface Mount